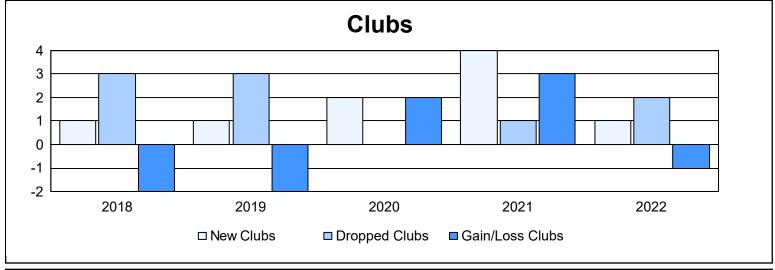
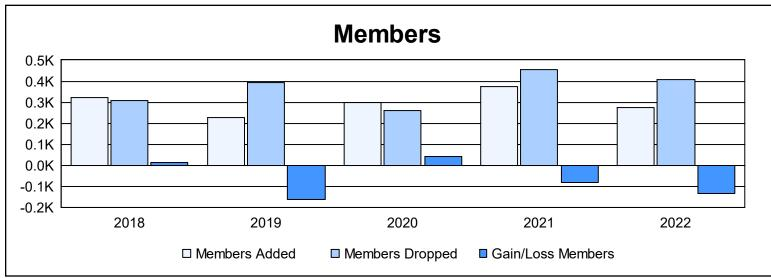
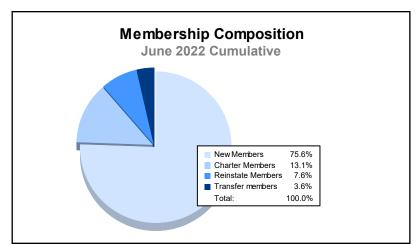
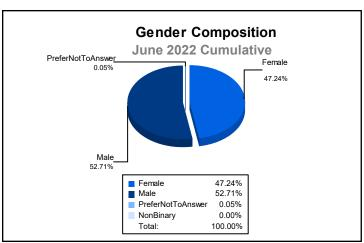
District LC 8 As of June 2022 Cumulative

Year	New Clubs	Dropped Clubs	Gain/ Loss Clubs	New Members	Charter Members	Reinstate Members	Transfer Members	Total Member Added	Total Members Dropped	Gain/ Loss Members
2017-2018	1	3	-2	276	34	8	2	320	307	13
2018-2019	1	3	-2	194	23	8	4	229	393	-164
2019-2020	2	0	2	223	57	17	2	299	258	41
2020-2021	4	1	3	220	127	20	5	372	454	-82
2021-2022	1	2	-1	208	36	21	10	275	407	-132
Average	2	2	0	224	55	15	5	299	364	-65









MBR0065 Page 2 of 2 10/11/2022 7:46:33AM